


Features

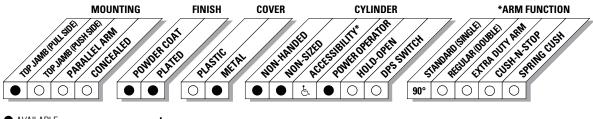


The 4810 AUTO EQUALIZER™ is LCN's pneumatically powered MULTIDOOR solution. This low-energy automatic operator provides easy access for people with disabilities, or the elderly. Designed primarily for manual opening applications that occasionally require automatic opening.

Certifications	Grade 1 - ANSI A117.1, A156.19, UL 10C 228, ADA, 100 Hour Salt Spray, Meets BAA - Buy American Act	
Body Construction	 Cast Iron Body Full Complement Bearing 1-1/2" Diameter Piston 3/4" Diameter Double Heat Treated Pinion Journal 	
Fluid	All Weather Fluid	
Handing	Non-Handed	
Size	Adjustable Spring Size 1-4	
Warranty	2 years	

Cover	Metal, standard	
Fasteners	Wood and machine screws	
Mounting	Top jamb (Pull Side)	
Arms	Single lever arm with standard track	
Finishes/Colors/ Powder Coat	 Aluminum (689) Statuary Bronze (690) Light Bronze (691) Black (693) Dark Bronze (695) Brass (696) Custom colors optional 	
	Optional SRI primer - powder coat onlyOptional plated finishes	

Special Templates Customized installation templates or products may be available to solve unusual applications. Contact LCN Product Support for assistance.



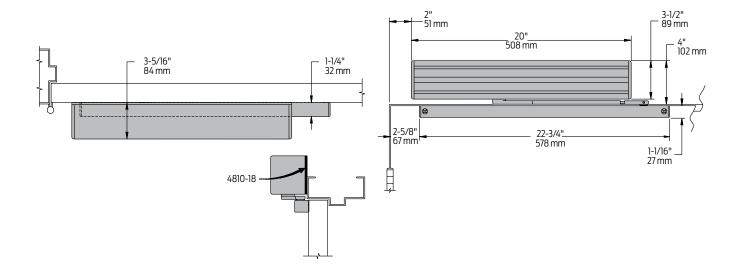
AVAILABLENOT AVAILABLE

- Meets ADA requirements (power mode).
- * See individual series for maximum manual opening.

4810 Series *Auto Equalizer*

Mounting details

Top Jamb (Pull Side) Mounting



Butt Hinges	Should not exceed 5" (127 mm) in width	
Auxiliary Stop	Recommended	
Reveal	Should not exceed 1/8" (3 mm)	
Head Frame	Minimum 2" (51 mm)	
Top Rail	Minimum 1-1/8" (29 mm)	
System Diagram	See "AUTOMATIC OPERATORS" section pages 7-8 for typical system wiring, and pages 28-29 for electrical and pneumatic data for control boxes	
Maximum opening Templating allows 90° power opening and 170° manual opening Please note that many track style door closers are capable of allowing 180° of door swing Track style closers are at their weakest closing force at 180° Consult factory for applications where exterior or large/heavy door must swing 180°		

Notes:

- · Multi-door solution utilizing 10,000,000 cycle heavy duty door closer
- $\cdot \textit{Requires control box with integral compressor or control box using auxiliary air supply}$
- · See CONTROL BOX pages 28-29 and actuators and accessories, pages 115-131
- Guard rails/safety mats not required

Cylinders



4811-3971 Cast Iron Cylinder Assembly

- Non-handed
- Standard



4811-3071 Cast Iron Cylinder Assembly

- Non-handed
- Mounting plate
- Standard

Cover



4810-72MC **Metal Cover**

- Non-handed
- With black end caps
- Standard

Track



4810-3038 Standard Track

- Non-handed
- Will not accept hold open clip or bumper assembly
- Standard

Arm



4810-3077T Standard Arm

- Non-handed
- Track roller not included with

Installation Accessories





4810-3034 Track Roller

- Quiet low friction roller assembly
- Shoulder dimension "X" = 1/8" (3mm)



G17

How-to-order 4810 Series

Specify finish

☐ Standard Powder Coat ______ Aluminum, Dark Bronze, Statuary, Light Bronze, Black, Brass

Closer options

Finishes

☐ Custom Powder Coat (RAL)-____ ☐ Plated Finish, US-____

Screw pack

 \square TB*, Wood & Machine Screw (TBWMS)

*Specify door thickness if other than 1-3/4"

Special template

□ST-____

Closer will be shipped with:

- Standard cylinder
- Standard metal cover
- Standard arm
- Track roller
- Standard track
- Wood and machine screw pack unless options listed below are selected.

Table of sizes

- Non-sized 4810 Series cylinder is adjustable from size 1 through size 4 and is shipped set to size 3
- Closing power of 4810 Series closers may be increased 50%

Exterior (and Vestibule) door width

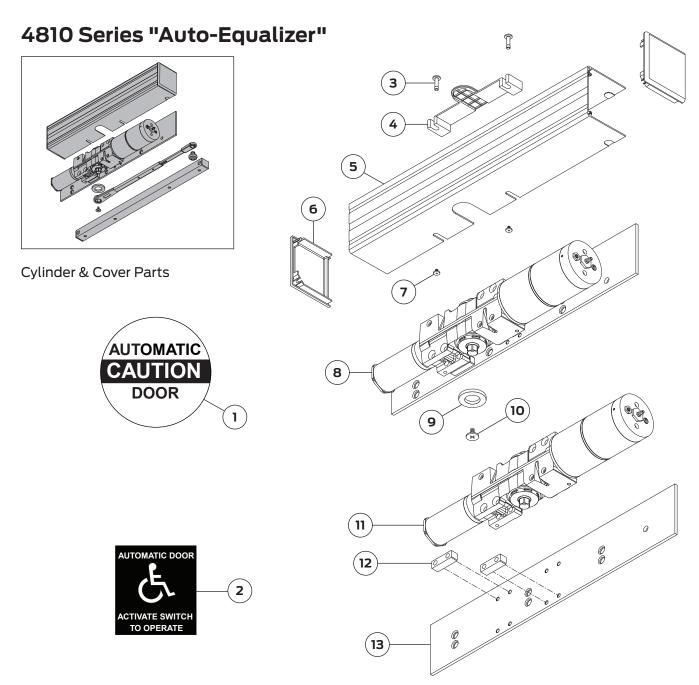


Interior door width



Indicates recommended range of door width for closer size.

NOTE: Minimum door width 28" (711 mm).



No.	Description	Part number
1	Caution Decal *	4810-155-1
2	Activation Decal †	4810-155-2
3	Long Cover Screw (F)	4810-31L
4	Cover Insert ‡	4810-163
5	Metal Cover (F) [§]	4810-72MC
6	Cover Endcap	4810-334
7	Cover Screw (F)	4810-31

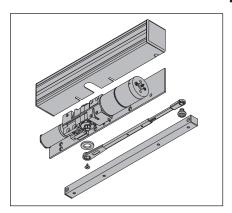
Description	Part number
Standard Cylinder Assembly (F)	4811-3071
Shaft Spacer	4810-61
Arm Screw (F)	4810-159
Cylinder Only (F)#	4811-3971
Stand Off	4810-182
Mounting Plate (F)	4810-18
	Standard Cylinder Assembly (F) Shaft Spacer Arm Screw (F) Cylinder Only (F)# Stand Off

- Black/Yellow Caution decal.
- † Blue/White Switch decal.
- † Includes No. 3(2).

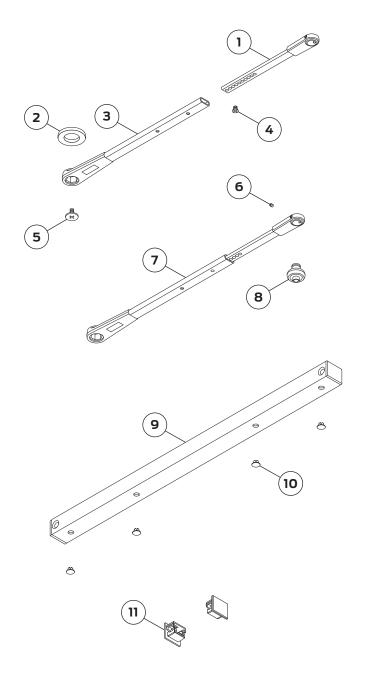
- Includes Nos. 3(2), 4, 6(2), & 7(2).
- || Includes Nos. 11, 12(2), & 13. Cylinder is adjustable, size 1-4.
- # Cylinder is adjustable, size 1-4.

Please specify finish (F) where indicated. See the latest edition of the LCN catalog for part descriptions and specifications on many of the items shown above. List prices for items shown above can be located in the current LCN price book.

4810 Series "Auto-Equalizer"



Arm & Track



No.	Description	Part number
1	Rod (F)*	4810-82
2	Shaft Spacer	4810-61
3	Arm and Tube (F) [†]	4810-78
4	H Arm Screw (F)	4810-83H
5	Arm Screw (F)	4810-159
6	Roller Lock Screw	4810-425
7	Standard Arm (F) [‡]	4810-3077T

8	Track Roller	4810-3034
9	Standard Track (F) [§]	4810-3038
10	Plug (F) (4 Required - Sold Individually)	4810-141-2
11	End Cap (F) (2 Required - Sold Individually)	4810-73
12	WMS Screw Pack (Not Shown) (F)	4810-WMS
13	TBWMS Screw Pack (Not Shown) (F)	4810-TBWMS

Part number

- Includes Nos. 4 & 6.
- † Includes No. 5.

‡ Includes Nos. 1, 2, 3, 4, & 6.

No. Description

∮ Includes Nos. 10(4) & 11(2).

Please specify finish (F) where indicated. See the latest edition of the LCN catalog for part descriptions and specifications on many of the items shown above. List prices for items shown above can be located in the current LCN price book.